THE GLOBAL BEER MARKET

2022 EDITION (Published January 2023. Data through 2021. Market projections through 2026.) More than 75 exhibits in Excel. Also features an executive summary.

This global beer industry research report from Beverage Marketing Corporation charts the latest developments in the worldwide beer market, with data on volume by country, continent, brewer and brand. An executive summary highlights key developments and issues including the massive industry disruption brought about by the Coronavirus pandemic.



FOR A FULL
CATALOG OF
REPORTS AND
DATABASES,
GO TO
bmcreports.com

AVAILABLE FORMAT & PRICING



Direct Download
Excel sheets, PowerPoint & PDF

\$3,995

To learn more, to place an advance order or to inquire about additional user licenses **call**: Charlene Harvey +1 212.688.7640 ext. 1962 charvey@beveragemarketing.com

INSIDE:

REPORT OVERVIEW

A brief discussion of this report's key features. 2

TABLE OF CONTENTS

A detailed outline of this report's contents and data tables. 6

SAMPLE TEXT AND INFOGRAPHICS

Examples of report text, data content, layout and style.



Contact Charlene Harvey: 212-688-7640 x 1962 charvey@beveragemarketing.com



BEVERAGE MARKETING CORPORATION P.O. Box 2399 | 143 Canton Road, 2nd Floor Wintersville, OH 43953

Tel: 212-688-7640 Fax: 740-314-8639

THE ANSWERS YOU NEED


The Global Beer Market report provides market analysis on various aspects of international beer through reliable data and discussions of what the numbers really mean. Questions answered in the report include:

- How did the world's diverse regional and national beer markets perform in 2021?
- Which countries lead the world in beer production, overall consumption and per capita consumption?
- How have country by country global beer market share rankings changed recently?
- What are the top global brands by volume?
- Which regions are expected to grow the fastest to 2026?

THIS REPORT FEATURES

Get a wealth of data including volume and per capita consumption by country and region with projections through 2026. Backed by Beverage Marketing's reliable data, this report facilitates a thorough understanding of all facets of the global beer market including:

- Production volume (in hectoliters), share and growth for more than 150 countries as well as consumption volume, share, growth and per capita intake for numerous selected countries.
- Production data on 50 companies as well as the world's 20 most popular beer brands. Coverage includes Anheuser-Busch InBev, Asahi, Carlsberg, China Resources Beer Company, Heineken, Kirin, Molson Coors and Tsingtao, among others.
- Data on the beer markets in the six major geographical areas (Europe, North America, Asia & Middle East, South America, Africa and Australia & Oceania), including the regions' production and consumption.
- Exclusive five-year projections for the international beer marketplace, including production estimates for the entire world as well as its major regions through 2026.




THE GLOBAL BEER MARKET



The Global Beer Market

January 2023



RESEARCH • DATA • CONSULTING

NOTE: The information contained in this report is confidential and solely intended for the benefit of the immediate recipient hereof.

Contents

Table of Contents

The Global Beer Market

TABLE OF CONTENTS

I. Beer Production/Consumption

Global Beer Market – Trends and Headlines	4
Global Beer Market Share of Production Volume by Region 2016 and 2021	5
Global Beer Market Production Millions of Hectoliters 2015 - 2022	6
Leading Beer Producing Continents (Millions of Hectoliters) 2016 and 2021	7
Leading Beer Producing Countries (Millions of Hectoliters) 2017 and 2021	8
Leading Beer Consuming Countries 2016 – 2021	9
Global Beer Market Consumption Liters Per Person 1987 - 2022	10
II. Brands & Brewer Production	
Global Beer Market Leading Share of Brand Volume 2016 and 2021	12
Global Beer Market Leading Companies Share 2016 and 2021	13
III. Europe	
Leading European Beer Producing Countries 2016 - 2021	15
Leading European Brewers Share of Global Volume 2020 - 2021	
European Beer Market Leading Countries' Production, Compound Annual Growth	
Rates & Share 2016 - 2021	17
European Beer Market Leading Countries' Consumption and Compound Annual Growth	
Rates 2016 - 2021	18
IV. Asia	
Leading Asian Beer Producing Countries 2016 - 2021	20
Leading Asian Brewers Share of Global Volume 2020 - 2021	21
Asian/Middle Eastern Beer Market Leading Countries' Production, Compound Annual	
Growth Rates & Share 2016 - 2021	22
Asian/Middle Eastern Beer Market Leading Countries' Consumption and Compound	
Annual Growth Rates 2016 - 2021	23
V. North America	
Leading North American Beer Producing Countries 2016 - 2021	25
Leading North American Brewers Share of Global Volume 2020 - 2021	
North American Beer Market Countries' Production, Compound Annual Growth Rates and	
Share 2016 - 2021	27
North American Beer Market Leading Countries' Consumption and Compound	
Annual Growth Rates 2016 - 2021	28

The Global Beer Market

TABLE OF CONTENTS

V		£.	\sim		+	ъ	9	- //	lν	\sim		\sim	P	~	-	
- \/		- 7	()			п			AΙ		ш	-			\sim	
w		\sim	\sim	v	٠.	ш.		- 11	# II		ш	\sim		\sim	u	

Leading South American Beer Producing Countries 2	016 2021 3	30
Leading South American Brewers Share of Global Vo		31
South American Beer Market Countries' Production,	Compound Annual Growth Rates and	, .
Share 2016 - 2021	3	32
South American Beer Market Leading Countries' Con	·	
Annual Growth Rates 2016 - 2021	3	33
VII. Africa		
Leading African Beer Producing Countries 2016 - 20	21 3	35
Leading African Brewers Share of Global Volume 202		36
African Beer Market Countries' Production, Compour		
2016 - 2021		37
African Beer Market Leading Countries' Consumption	and Compound Annual Growth	
Rates 2016 - 2021	3	88
V/III A 1 1: /O		
VIII. Australia/Oceania		
Leading Australian/Oceanian Beer Producing Countri	es 2016 - 2021 4	10
Leading Australian/Oceanian Brewers Share of Globa	al Volume 2020 - 2021 4	11
Australian/Oceanian Beer Market Countries' Product	ion, Compound Annual Growth Rates	
and Share 2016 - 2021	4	12
Australian/Oceanian Beer Market Leading Countries	Consumption and Compound Annual	
Growth Rates 2016 - 2021	4	13
IX. Projections		
Global Beer Market Production and Change 2016 – 2		1 5
Global Beer Market Share of Production by Continen	t 2021 and 2026 4	16

TABLE OF CONTENTS

Exhibit

1. THE GLOBAL BEER MARKET

- 1.1 Global Beer Market Production Volume and Growth 1980-2022
- 1.2 Global Beer Market Compound Annual Growth 1985-2022
- 1.3 Global Beer Market Per Capita Consumption 1980-2022
- 1.4 Global Beer Market Production by Continent 2016-2021
- 1.5 Global Beer Market Share of Production by Continent 2016-2021
- 1.6 Global Beer Market Change of Production by Continent 2017-2021
- 1.7 Global Beer Market Production by Country 2016-2021
- 1.8 Global Beer Market Share of Production by Country 2016-2021
- 1.9 Global Beer Market Change in Production by Country 2017-2021
- 1.10 Global Beer Market Consumption by Country 2016-2021
- 1.11 Global Beer Market Share of Consumption by Country 2016-2021
- 1.12 Global Beer Market Change in Consumption by Country 2017-2021
- 1.13 Global Beer Market Per Capita Consumption by Country 2016-2021

2. THE LEADING GLOBAL BREWERS AND THEIR BRANDS

- 2.14 Global Beer Market Production by Leading Brewers 2016-2021
- 2.15 Global Beer Market Share of Production by Leading Brewers 2016-2021
- 2.16 Global Beer Market Change in Production by Leading Brewers 2017-2021
- 2.17 Global Beer Market Leading Brands' Volume 2016-2021
- 2.18 Global Beer Market Leading Brands' Share of Volume 2016-2021
- 2.19 Global Beer Market Change in Volume of Leading Brands 2017-2021

3. THE EUROPEAN BEER MARKET

- 3.20 European Beer Market Production by Country 2016-2021
- 3.21 European Beer Market Share of Production by Country 2016-2021
- 3.22 European Beer Market Change of Production by Country 2017-2021
- 3.23 European Beer Market Consumption by Selected Countries 2016-2021
- 3.24 European Beer Market Share of Consumption by Selected Countries 2016-2021
- 3.25 European Beer Market Change in Consumption by Selected Countries 2017-2021
- 3.26 European Beer Market Per Capita Consumption by Selected Countries 2016-2021
- 3.27 European Beer Market Production of Leading Brewers 2016-2021
- 3.28 European Beer Market Change in Production of Leading Brewers 2017-2021

4. THE ASIAN AND MIDDLE EASTERN BEER MARKET

- 4.29 Asian/Middle Eastern Beer Market Production by Country 2016-2021
- 4.30 Asian/Middle Eastern Beer Market Share of Production by Country 2016-2021
- 4.31 Asian/Middle Eastern Beer Market Change of Production by Country 2017-2021
- 4.32 Asian/Middle Eastern Beer Market Consumption by Selected Countries 2016-2021

TABLE OF CONTENTS

Exhibit

4. THE ASIAN AND MIDDLE EASTERN BEER MARKET (cont'd)

- 4.33 Asian/Middle Eastern Beer Market Share of Consumption by Selected Countries 2016-2021
- 4.34 Asian/Middle Eastern Beer Market Change in Consumption by Selected Countries 2017-2021
- 4.35 Asian/Middle Eastern Beer Market Per Capita Consumption by Selected Countries 2016-2021
- 4.36 Asian/Middle Eastern Beer Market Production of Leading Brewers 2016-2021
- 4.37 Asian/Middle Eastern Beer Market Change in Production of Leading Brewers 2017-2021

5. THE NORTH AMERICAN BEER MARKET

- 5.38 North American Beer Market Production by Country 2016-2021
- 5.39 North American Beer Market Share of Production by Country 2016-2021
- 5.40 North American Beer Market Change of Production by Country 2017-2021
- 5.41 North American Beer Market Consumption by Selected Countries 2016-2021
- 5.42 North American Beer Market Share of Consumption by Selected Countries 2016-2021
- 5.43 North American Beer Market Change in Consumption by Selected Countries 2017-2021
- 5.44 North American Beer Market Per Capita Consumption by Selected Countries 2016-2021
- 5.45 North American Beer Market Production of Leading Brewers 2016-2021
- 5.46 North American Beer Market Change in Production of Leading Brewers 2017-2021

6. THE SOUTH AMERICAN BEER MARKET

- 6.47 South American Beer Market Production by Country 2016-2021
- 6.48 South American Beer Market Share of Production by Country 2016-2021
- 6.49 South American Beer Market Change of Production by Country 2017-2021
- 6.50 South American Beer Market Consumption by Selected Countries 2016-2021
- 6.51 South American Beer Market Share of Consumption by Selected Countries 2016-2021
- 6.52 South American Beer Market Change in Consumption by Selected Countries 2017-2021
- 6.53 South American Beer Market Per Capita Consumption by Selected Countries 2016-2021
- 6.54 South American Beer Market Production of Leading Brewers 2016-2021
- 6.55 South American Beer Market Change in Production of Leading Brewers 2017-2021

7. THE AFRICAN BEER MARKET

- 7.56 African Beer Market Production by Country 2016-2021
- 7.57 African Beer Market Share of Production by Country 2016-2021
- 7.58 African Beer Market Change of Production by Country 2017-2021
- 7.59 African Beer Market Consumption by Selected Countries 2016-2021

The Global Beer Market

TABLE OF CONTENTS

Exhibit

7. THE AFRICAN BEER MARKET (cont'd)

- 7.60 African Beer Market Share of Consumption by Selected Countries 2016-2021
- 7.61 African Beer Market Change in Consumption by Selected Countries 2017-2021
- 7.62 African Beer Market Per Capita Consumption by Selected Countries 2016-2021
- 7.63 African Beer Market Production of Leading Brewers 2016-2021
- 7.64 African Beer Market Change in Production of Leading Brewers 2017-2021

8. THE AUSTRALIAN AND OCEANIAN BEER MARKET

- 8.65 Australian/Oceanian Beer Market Production by Country 2016-2021
- 8.66 Australian/Oceanian Beer Market Share of Production by Country 2016-2021
- 8.67 Australian/Oceanian Beer Market Change of Production by Country 2017-2021
- 8.68 Australian/Oceanian Beer Market Consumption by Selected Countries 2016-2021
- 8.69 Australian/Oceanian Beer Market Share of Consumption by Selected Countries 2016-2021
- 8.70 Australian/Oceanian Beer Market Change in Consumption by Selected Countries 2017-2021
- 8.71 Australian/Oceanian Beer Market Per Capita Consumption by Selected Countries 2016-2021
- 8.72 Australian/Oceanian Beer Market Production of Leading Brewers 2016-2021
- 8.73 Australian/Oceanian Beer Market Change in Production of Leading Brewers 2017-2021

9. THE PROJECTED GLOBAL BEER MARKET

- 9.74 Projected Global Beer Market Production Volume 1980-2026
- 9.75 Projected Global Beer Market Compound Annual Growth 1985-2026
- 9.76 Projected Global Beer Market Per Capita Consumption 1980-2026
- 9.77 Projected Global Beer Market Production and Compound Annual Growth by Continent 2016-2026

Global Beer Market – Trends and Headlines

Global Beer Headlines

- The global beer industry in recent years has been slowed by annual declines by the top two consuming nations, China and the U.S., although China turned things around at least in 2021.
 - Markets closer to home, such as North and South America, have shown modest consumption growth in recent years while Asia and Europe have declined, and even formerly high-flying Africa has struggled.
 - While acquisition of SAB Miller by AB InBev in 2016 remains a highlight of recent years, the pace of consolidations in the beer industry has continued, making the industry on a global level less fragmented.
 - With increased competition, tighter regulations and evolving consumer demographics, marketers are looking more towards innovation to gain incremental volume.
- Flatness in consumption can also be attributed to consumer preference toward craft beer and other beverage alcohol alternatives. Distilled spirits in particular have taken consumers away from the beer category.



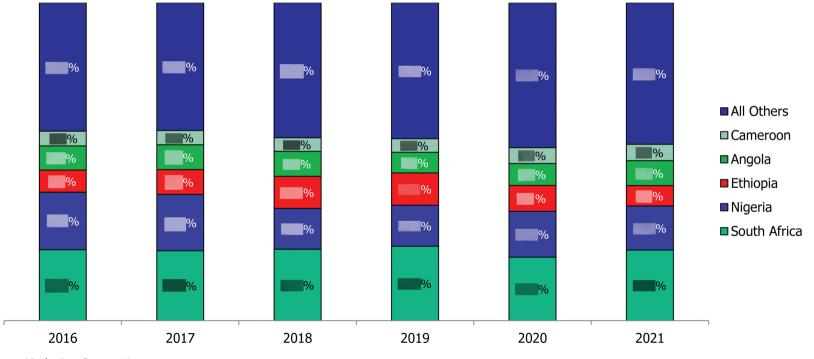
GLOBAL BEER MARKET SHARE OF PRODUCTION BY CONTINENT 2016 - 2021

Continents	2016	2017	2018	2019	2020	2021
Asia/Middle East	%	%	%	%	%	%
Europe	%	%	%	%	%	%
North America	%	%	%	%	%	%
South America	%	%	%	%	%	%
Africa	%	%	%	%	%	%
Australia/Oceania	%	%	%	%	%	%
TOTAL	%	%	%	%	%	%

Source: Beverage Marketing Corporation; Productschap voor Gedistilleerde Dranken/ Commodity Board for the Distilled Spirits Industry (Netherlands); Joh. Barth & Sohn GmbH & Co.; S.S. Steiner

African beer production saw declines in share by three of the top five leading countries

Leading African Beer Producing Countries





Source: Beverage Marketing Corporation