
U.S. BOTTLED WATER TOPLINE

2023 EDITION (Published October 2023. Data through 2022. Market projections through 2027.) More than 25 pages, with text analysis, graphs and charts.

O.S. Bottled Water Topline from Beverage Marketing Corporation provides a brief overview of the bottled water category with key data and five-year forecasts. Perfect for investors, entrepreneurs requiring statistics for their business plan, ad agencies preparing an account pitch or anyone who needs a quick view of the bottled water sector.



FOR A FULL
CATALOG OF
REPORTS AND
DATABASES,
GO TO
bmcreports.com

AVAILABLE FORMAT & PRICING



Direct Download Word & PDF

\$995

To learn more, to place an advance order or to inquire about additional user licenses **call**: Charlene Harvey +1 212.688.7640 ext. 250 charvey@beveragemarketing.com

INSIDE:

REPORT OVERVIEW

A brief discussion of key features of this report. 2

TABLE OF CONTENTS

A detailed outline of this report's contents and data tables. 6

SAMPLE TEXT AND INFOGRAPHICS

A few examples of this report's text, data content layout and style. 7



Contact Charlene Harvey: 212-688-7640 x 250 charvey@beveragemarketing.com



BEVERAGE MARKETING CORPORATION P.O. Box 2399 | 143 Canton Road, 2nd Floor Wintersville, OH 43953

Tel: 212-688-7640 Fax: 740-314-8639

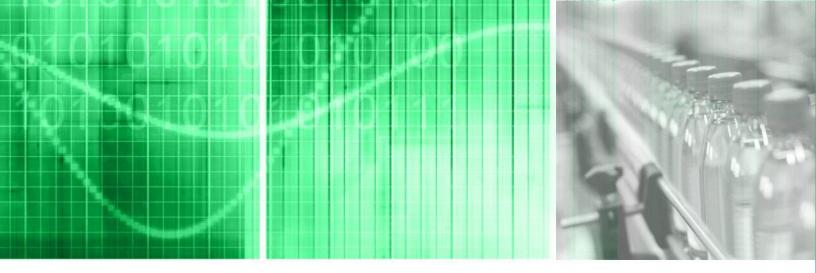
THE ANSWERS YOU NEED

U.S. Bottled Water Topline provides key statistics for the overall market. Questions answered include:

- How much bottled water is consumed per capita in the United States, how has this changed in recent years?
- How did the bottled water market segments perform in 2021 and 2022, and how are they like to develop in the future?
- Which are the leading home- and office-delivery bottled water companies?
- What is the volume of imported bottled water by type?
- Which companies hold the largest shares of the bottled water industry by wholesale dollar sales?

THIS REPORT FEATURES

This report features category volume and wholesale dollar sales and per capita consumption data; leading company market shares and five-year forecast data through 2027 are also provided.



U.S. BOTTLED WATER TOPLINE



U.S. Bottled Water Topline

October 2023



RESEARCH • DATA • CONSULTING

NOTE: The information contained in this report is confidential and solely intended for the benefit of the immediate recipient hereof.

Contents

Table of Contents

U.S. Bottled Water Topline

TABLE OF CONTENTS

TABLE OF CONTENTS	i

Summary

•	Overview
•	Volume
•	Per Capita Consumption
•	Volume by Segment
•	Wholesale Dollar Sales
•	Prices
•	Seasonality
•	Quarterly Growth Trends
•	The HOD Segment
•	Imported Sparkling and Non-Sparkling Water
•	The Leading Companies
•	Club Soda/Seltzer
•	Bottled Water by Source
•	Bottled Water Advertising
Exhi	_
1	U.S. Bottled Water Market Gallonage, Growth and Per Capita Consumption
	1978 – 2027
2	U.S. Bottled Water Market Non-Sparkling, Sparkling & Import Gallonage 1978 – 202
3	U.S. Bottled Water Market Estimated Non-Sparkling, Sparkling and Import Wholesal
	Dollars and Change 1984 – 2027
4	U.S. Bottled Water Market Estimated Wholesale Dollars, Gallonage and Price 2022
5	U.S. Bottled Water Market Quarterly Volume Shares by Segment 2022
6	U.S. Bottled Water Market Estimated Volume, Share and Growth by Segment
7	Q1 2023
7	The Leading HOD Bottled Water Companies Share of Estimated Water Only Revenues 2017 – 2022
8	U.S. Water Cooler Market Estimated Millions of Units in Operation 1990 – 2027
9	Imported Bottled Water Market Volume by Type 1994 – 2027
10	Leading Bottled Water Companies Share of Estimated Wholesale Dollar Sales
	2017 - 2022
11	Club Soda/Seltzer Estimated Volume 2017 - 2027
12	Retail PET Bottled Water Share by Source 2000 – 2027
	U.S. Bottled Water Market Advertising Expenditures 1979 – 2022

U.S. Population by Region 1982 – 2022-----

27

Bottled water has transitioned from its precocious youth to energetic adulthood. After stringing together years — indeed, decades — of exceptional growth, the category established its firmly entrenched position in the U.S. marketplace.

- The sort of growth that saw it double in volume in less than a decade and become
 the second largest beverage category by volume while still outperforming other
 major beverage types no longer characterizes the category.
- Nonetheless, by any objective measure, the bottled water category has been the
 greatest success story in the history of the beverage industry and the story is
 far from over. Even after achieving significant size, bottled water's growth
 potential has not been extinguished.
- Case in point: the bottled water market doubled in a 14-year span (2003–2017), towards the end of which it became the largest beverage category — overtaking carbonated soft drinks (CSDs). This marked a major milestone.

U.S. residents' thirst for bottled water can be attributed to several factors.

- Many consumers recognize it to be healthy, safe and convenient.
- It is a versatile product, suitable for consumption at any time of day and need not be kept cold (like soft drinks or juice) or warm (like coffee or tea).
- As far as ready-to-drink commercial beverages go, it is relatively inexpensive, and with competitive pricing it is becoming increasingly affordable for consumers.
- Various packaging types, ranging from bulk to single-serve, facilitate a variety of uses. Consumers' interest in foods and beverages that confer benefits above and beyond refreshment also contributes to the quintessential hydrating beverage's performance in recent years.
- As concern about obesity persists, bottled water's lack of calories appears that much more attractive to consumers.

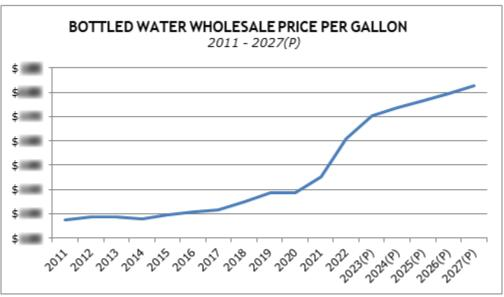
Exhibit 12

RETAIL PET BOTTLED WATER SHARE BY SOURCE 2000 – 2027(P)

Year	Spring	Purified	Total
2000	%	%	%
2001	%	%	%
2002	%	%	%
2003	%	%	%
2004	%	%	%
2005	%	%	%
2006	%	%	%
2007	%	%	%
2008	%	%	%
2009	%	%	%
2010	%	%	%
2011	%	%	%
2012	%	%	%
2013	%	%	%
2014	%	%	%
2015	%	%	%
2016	%	%	%
2017	%	%	%
2018	%	%	%
2019	%	%	%
2020	%	%	%
2021	%	%	%
2022	%	%	%
2027(P)	%	%	%

(P) Projected

Source: Beverage Marketing Corporation



(P) Projected

Source: Beverage Marketing Corporation