
PRIVATE LABEL BEVERAGES AND CONTRACT PACKING IN THE U.S.

2023 EDITION (Published October 2023. Data through 2022.) More than 500 pages, with extensive text analysis, graphs, charts, more than 40 tables and 240 company listings.

Get behind the scenes for an in-depth look at private label and co-packing trends and issues, plus get the low-down on capabilities of players in the co-packing industry. This research report from Beverage Marketing Corporation offers insight into private label beverage market production, quantifies the private label vs. branded market, offers representative pricing, sheds light on issues related to contract packing and discusses the trends affecting the private label and contract packing industry. It includes an extensive contract packing directory, providing contact information for co-packers and details on their product, process and production capabilities.





FOR A FULL
CATALOG OF
REPORTS AND
DATABASES,
GO TO
bmcreports.com

INSIDE:

REPORT OVERVIEW

A brief discussion of key features of this report. 2

TABLE OF CONTENTS

A detailed outline of this report's contents and data tables. 7

SAMPLE TEXT AND INFOGRAPHICS

A few examples of this report's text, data content layout and style. 11



Contact Charlene Harvey: 212-688-7640 x 250 charvey@beveragemarketing.com



BEVERAGE MARKETING CORPORATION P.O. Box 2399 | 143 Canton Road, 2nd Floor Wintersville, OH 43953

Tel: 212-688-7640 Fax: 740-314-8639

Value Bundle Get the <u>Contract Packing Directory Database</u> in Excel (regularly \$4,995) for just \$2,000 when purchased in conjunction with <u>Private Label Beverages and Contract Packing in the U.S.</u> report. Search, use as contact list to augment PDF co-packer directory found in report.

THE ANSWERS YOU NEED

Private Label Beverages and Contract Packing in the U.S. is suitable for those seeking a comprehensive understanding of the market for private label products and contract packing, those seeking a contract packer for their beverage product, suppliers who sell product to contract bottlers or anyone requiring a better understanding of the specific processing capabilities of contract bottling operations.

- How is the market for private label beverages performing?
- What trends are shaping the private label industry?
- Who can co-pack my products?
- What private label categories are growing the fastest?
- What are the pricing trends in contract packing?
- Which contract packers have the right product and processing capabilities for my brand?

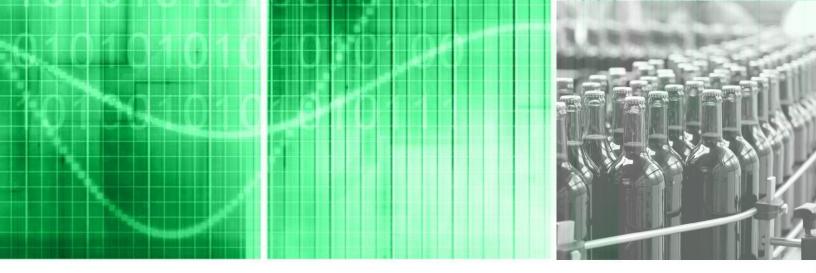
THIS PRIVATE LABEL AND CONTRACT PACKING RESEARCH REPORT FEATURES

The report features a comprehensive analysis of the market for private label products as well as a look at the behind the scenes issues involved in contract bottling. It also includes a section devoted to performance of private label beverages and key manufacturers operating in this arena including the factors driving their performance. Contract packing trends and agreements are also discussed and a sample co-packing agreement is provided.

Additionally, the report features a directory of contract packers which serves as a resource for those in need of contract packing services or those who act as suppliers to the contract packing industry. This unique and incredibly useful report includes:

- Historical and current data on the overall private label category with specific detail on the private label market for beverages.
- An overview of the major suppliers of private label beverages in the U.S. including Refresco, Dairy Farmers of America, Louis Dreyfus Citrus, Niagara Bottling and others.
- Trends in contract packing by beverage category and a discussion of key issues.
- Average pricing of contract packing for conversion only as well as full product contracts and full-product cost makeup and contract packing contract issues. Includes a sample contract.
- A beverage contract packer list / indexed directory featuring contact information, product and processing capabilities, # of hot and cold fill lines, label specifications, capping capabilities and more for more than 300 co-packing locations.
- Contract fillers' product production capabilities across a broad range of beverage categories including carbonated soft drinks, dairy, beer, bottled water, wine and spirits based beverages, nutritional beverages, cocktail mixes, frozen concentrates, every drinks, energy shots, enhanced waters, cannabis drinks, fruit beverages and more.

- Indication of contract fillers ability to address various processing requirements including hot fill, cold fill, aseptic, HPP, HYPA, heat sealed, ambient and carbonation, cross-referenced by capabilities for filling various packaging types including PET, HDPE, paperboard, can, aseptic, glass, pouch, polypropylene, aluminum, kegs and many more.
- Indexed by location, product, process capabilities and more for easy access to packers meeting the right specifications.



PRIVATE LABEL BEVERAGES AND CONTRACT PACKING IN THE U.S.

BEVERAGE MARKETING CORPORATION

Private Label Beverages & Contract Packing in the U.S.

October 2023



RESEARCH • DATA • CONSULTING

NOTE: The information contained in this report is confidential and solely intended for the benefit of the immediate recipient hereof.

Contents

Table of Contents

Private Label Beverages & Contract Packing in the U.S.

TABLE OF CONTENTS

TABLE	OF CO	NTENTS	i	
DEFIN	ITIONS	USED IN THIS REPORT	vi	
INTRO	DUCTIO	ON	viii	
Chap	ter		_	
1.	CURRENT TRENDS IN PRIVATE LABEL			
	The P	rivate Label Industry	1	
		• Overview	1	
		Supplier Capabilities	5	
	The P	rivate Label Industry by Distribution Channel	8	
		• Overview	8	
		Supermarkets	8	
		Drug Stores	10	
		Convenience/Gas	11	
	Exhib	oits		
	1.1	U.S. Private Label Industry Retail Dollar Sales 1997 – 2022	13	
	1.2	U.S. Private Label Industry Supermarket Unit Volume 2017 - 2022	14	
	1.3	U.S. Private Label Industry Change in Supermarket Unit Volume 2018 – 2022	15	
	1.4	U.S. Private Label Industry Supermarket Sales 2017 – 2022	16	
	1.5	U.S. Private Label Industry Change in Supermarket Sales 2018 – 2022	17	
	1.6	U.S. Private Label Industry Share of Supermarket Sales & Unit Volume 2017 – 2022	18	
	1.7	U.S. Private Label Industry Drug Store Unit Volume 2017 – 2022	19	
	1.8	U.S. Private Label Industry Change in Drug Store Unit Volume 2018 – 2022	20	
	1.9	U.S. Private Label Industry Drug Store Sales 2017 – 2022	21	
	1.10	U.S. Private Label Industry Change in Drug Store Sales 2018 – 2022	22	
	1.11	U.S. Private Label Industry Share of Drug Store Sales & Unit Volume 2017 – 2022 -	23	
2.		ATE LABEL BEVERAGES BY CATEGORY		
	Privat	e Label Beverages	24	
		• Overview	24	
		Carbonated Soft Drinks	25	
		Fruit Beverages	28	
		Alcoholic Beverages	29	
		• Milk	31	
		Bottled Water	32	
		Ready-to-Drink Tea and Coffee	35	
		Sports and Energy Drinks	36	
		Dairy Alternatives	37	

TABLE OF CONTENTS

Chapter

2.	PRIVATE LABEL BEVERAGES BY CATEGORY (cont'd) Exhibits				
	2.12	U.S. Carbonated Soft Drink Market National Brands vs. Private Label Volume and Share 1993 – 2022	38		
	2.13	U.S. Carbonated Soft Drink Market National Brands vs. Private Label Growth 1994 - 2022	39		
	2.14	U.S. Carbonated Soft Drink Market National Brands vs. Private Label Retail Sales, Share and Growth 2006 – 2022	40		
	2.15	U.S. Carbonated Soft Drink Market National Brands vs. Private Label Sales by Retail Channel 2022	41		
	2.16	U.S. Shelf-Stable Fruit Beverage Market National Brands vs. Private Label Volume, Share and Growth 2006 – 2022	42		
	2.17	U.S. Shelf-Stable Fruit Beverage Market National Brands vs. Private Label Retail Sales, Share and Growth 2006 – 2022	43		
	2.18	U.S. Shelf-Stable Fruit Beverage Market National Brands vs. Private Label Sales by Retail Channel 2022	44		
	2.19	U.S. Bottled Water Market National Brands vs. Private Label Volume, Share and Growth 2006 – 2022	45		
	2.20	U.S. Bottled Water Market National Brands vs. Private Label Retail Sales, Share and Growth 2006 – 2022	46		
	2.21	U.S. Bottled Water Market National Brands vs. Private Label Sales by Retail Channel 2022	47		
	2.22	U.S. RTD Tea Market National Brands vs. Private Label Volume, Share and Growth 2006 – 2022	48		
	2.23	U.S. RTD Tea Market National Brands vs. Private Label Retail Sales, Share and Growth 2006 – 2022	49		
	2.24	U.S. RTD Tea Market National Brands vs. Private Label Sales by Retail Channel	50		
	2.25	U.S. RTD Coffee Market National Brands vs. Private Label Volume, Share and Growth 2006 – 2022			
	2.26	U.S. RTD Coffee Market National Brands vs. Private Label Retail Sales, Share and Growth 2006 – 2022	52		
	2.27	U.S. RTD Coffee Market National Brands vs. Private Label Sales by Retail Channel 2022	53		
	2.28	U.S. Sports Drink Market National Brands vs. Private Label Volume, Share and Growth 2006 – 2022	54		
	2.29	U.S. Sports Drink Market National Brands vs. Private Label Retail Sales, Share and Growth 2006 – 2022	55		

TABLE OF CONTENTS

Chapter

2.	PRIVATE LABEL BEVERAGES BY CATEGORY (cont'd) Exhibits (cont'd)			
	2.30 U.S. Sports Drink Market National Brands vs. Private Label Sales by Retail Channel 2022			
	2.31 U.S. Energy Drink Market National Brands vs. Private Label Sales by Retail Channel 2022			
	2.32 U.S. Dairy Alternative Market National Brands vs. Private Label Volume, Share and Growth 2006 – 2022			
	2.33 U.S. Dairy Alternative Market National Brands vs. Private Label Retail Sales, Share and Growth 2006 – 2022			
3.	MAJOR PRIVATE LABEL BEVERAGE SUPPLIERS			
٥.	Leading Private Label Companies			
	Overview			
	Refresco Group B.V.			
	Overview			
	Marketing			
	Dairy Farmers of America			
	Overview			
	Louis Dreyfus Citrus			
	Overview			
	Niagara Bottling			
	Overview			
	Exhibits			
	3.34 U.S. Fruit Beverage Market Key Contract Packed Beverage Brands Estimated			
	Share of Volume Co-Packed 2022			
	3.35 U.S. RTD Tea Market Key Contract Packed Beverage Brands Estimated Share of			
	Volume Co-Packed 2022			
	Volume Co Tucked 2022			
4.	CURRENT TRENDS IN CONTRACT PACKING			
	The Contract Packing Industry			
	• Overview			
	Recent Developments			
5.	CONTRACT PACKING BY BEVERAGE CATEGORY			
	Contract Packed Beverages			
	• Overview			
	• Beer			
	Carbonated Soft Drinks			
	Bottled Water			
	Fruit Beverages			
	Ready-to-Drink Tea and Coffee			
	Sports Drinks			

Private Label Beverages & Contract Packing in the U.S.

TABLE OF CONTENTS

Chapter

5.	CONTRACT PACKING BY BEVERAGE CATEGORY (cont'd) Exhibit				
		Contract Packed Beverages Estimated Shares and Volumes 2022	91		
6.	PRICING OF CONTRACT PACKING				
	Contract Packing Pricing				
	• Overview				
	Representative Pricing Data				
		Conversion Only	93		
		Full-Product Contracts	93		
	Full-Pr	oduct Cost Estimates	95		
	Overview				
	Exhib	its			
	6.37	Representative Conversion-Only Contract Packing Prices for Carbonated Beverages	ages 96		
	6.38	Representative Conversion-Only Packing Prices for Non-Carbonated Beverages	97		
	6.39	Representative Full-Product Packing Prices			
	6.40	Representative Full-Product Costs			
8.		Overview CTORY OF BEVERAGE CONTRACT PACKERS age Contract Packers			
Inde	xes				
		XES TO DIRECTORY OF BEVERAGE CONTRACT PACKERS			
	_	aphical Index			
		age Category Index			
	Produc	ction Process Index	592		
	Persor	nnel Index	658		
Appe	endix				
		RAGE PACKING AGREEMENTS			
		ck Agreement			
	Manufacturing/Packing Agreement Terms & Conditions 6				

Private label carbonated soft drinks have underperformed the CSD category in recent years.

- Branded products like Coke, Pepsi and Dr Pepper dominate with more than 90% of the market but the vast size of the category has created an opportunity for private label brands, which are purchased by value-conscious consumers.
- For the most part, the branded company leaders have done an effective job at blunting further inroads of private label through strong marketing of their products, gaining widespread distribution, and pricing their products so that they can be afforded by a mass market.
- Historically, private label has always played a role in the industry. Generally, its share has fluctuated over time within a relatively narrow band. This share has tended to grow when the price gap between nationally branded products and private label is wider and its share has shrunk when the price gap has been narrower.
- Private label CSDs like most private label products tend to appeal to very
 price conscious consumers those with large families who are likely to consume
 products in large quantities as well as those with low incomes.
- While private label's share of the CSD market is expected to wane in the coming years, an unforeseen (some would say foreseen) weakening in the economy would broaden the number of consumers that would consider a private label CSD.

Higher costs in the last couple of years have impacted both private label and branded products. Big name brands like Pepsi and Coke have been forced to raise prices but private label has had to essentially follow suit.

- This change has impacted private label performance and forced many of the private label brands to emphasize quality and other attributes.
- Rather than relying only on lower prices, many private label CSD programs in the 1980s and 1990s embarked on campaigns aimed at attaining "national brand equivalency," whose marketing efforts centered on "compare and save" promotions highlighting not only lower prices but also quality comparable to national brands.
- Nevertheless, the primary reason consumers reach for private label CSDs remains price. The leading private label CSD supplier — Refresco — has worked to improve efficiencies in its operations to be able to retain the pricing advantage to make private labels desirable to some consumers.

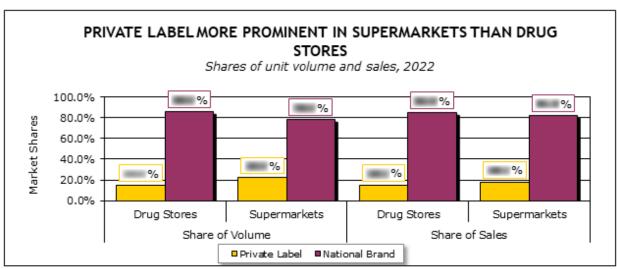
Exhibit 2.13

U.S. CARBONATED SOFT DRINK MARKET NATIONAL BRANDS VS. PRIVATE LABEL GROWTH 1994 - 2022

	National	Private	Total
Year	Brands*	Label	CSDs
1993/94	%	%	%
1994/95	%	%	%
1995/96	%	%	%
1996/97	%	%	%
1997/98	%	%	%
1998/99	%	%	%
1999/00	%	%	%
2000/01	%	%	%
2001/02	%	%	%
2002/03	%	%	%
2003/04	%	%	%
2004/05	%	%	%
2005/06	%	%	%
2006/07	%	%	%
2007/08	%	%	%
2008/09	%	%	%
2009/10	%	%	%
2010/11	%	%	%
2011/12	%	%	%
2012/13	%	%	%
2013/14	%	%	%
2014/15	%	%	%
2015/16	%	%	%
2016/17	%	%	%
2017/18	%	%	%
2018/19	%	%	%
2019/20	%	%	%
2020/21	%	%	%
2021/22	%	%	%

^{*} Includes volume for all non-private label brands.

Source: Beverage Marketing Corporation



Source: Beverage Marketing Corporation

Directory of Beverage Contract Packers

BEVERAGE CONTRACT PACKERS

ABC Company

P.O. Box 123 Anywhere, AL 12345 Phone: (555) 123-4567 Fax: (555) 123-8912

Website: www.abccompany.com
E-Mail: info@abccompany.com

Key Personnel

President: John Smith

Director of Operations: James Jones Sales Manager: William Johnson

Beverage Categories

Alkaline, Bottled Water, Coffee, Dairy Alternatives, Flavored Water, Organic Beverages, Soft Drinks, Sparkling Water

Production Lines

Cold Fill: 2 Hot Fill: 3 Carb: 2

Cap Sizes

28mm, 35 mm

Labeling Capabilities

1 pc, 2 pc

Capping Capabilities

Crimp, ROPP

Production Processes

Cold Fill Can 8.3 oz, 12 oz, 16 oz Cold Fill Glass 7 oz, 10 oz, 12 oz, 16 oz, 20 oz, 24 oz

Certifications

Kosher, Organic, SQF

Produce Private Label Products

Yes