
U.S. ALMOND, OAT AND OTHER PLANT MILKS TOPLINE

2023 EDITION (Published October 2023. Data through 2022, preliminary 2023 figures and forecasts through 2027.) More than 20 pages, with text analysis and charts.

Executive Summary: This topline report provides a statistical overview of the category with key data and five-year forecasts. Perfect for investors, entrepreneurs requiring statistics for their business plan, ad agencies preparing an account pitch or anyone who needs a quick view of the dairy alternatives sector. Includes a brief overview of key trends including discussion of the impact of the coronavirus pandemic.



FOR A FULL
CATALOG OF
REPORTS AND
DATABASES,
GO TO
bmcreports.com

AVAILABLE FORMAT & PRICING



Direct Download Word & PDF

\$995

To learn more, to place an advance order or to inquire about additional user licenses **call**: Charlene Harvey +1 212.688.7640 ext. 250 charvey@beveragemarketing.com

INSIDE:

REPORT OVERVIEW

A brief discussion of key features of this report. 2

TABLE OF CONTENTS

A detailed outline of this report's contents and data tables. 6

SAMPLE TEXT AND INFOGRAPHICS

A few examples of this report's text, data content layout and style. 7



Contact Charlene Harvey: 212-688-7640 x 250 charvey@beveragemarketing.com



BEVERAGE MARKETING CORPORATION P.O. Box 2399 | 143 Canton Road, 2nd Floor Wintersville, OH 43953

Tel: 212-688-7640 Fax: 740-314-8639

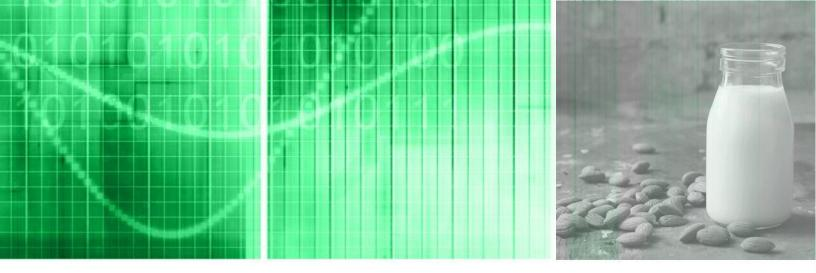
THE ANSWERS YOU NEED

U.S. Almond, Oat and Other Plant Milks Topline offers a data summary of the overall market. Questions answered include:

- How much volume, including dairy alternative beverages made from soy, almonds, rice, flax and other plants, is consumed per capita in the United States? How has this changed in recent years?
- What has the historical trendline for plant milks looked like and how are they likely to develop in the future?
- Which flavors are growing the fastest?
- Which segment of the market is expected to perform best by 2027?

THIS REPORT FEATURES

U.S. Almond, Oat and Other Plant Milks Topline contains key information and identifies important trends concerning the U.S. market for non-dairy alternatives to fluid milk. It features category volume, wholesale dollar sales, per capita consumption, leading brand market shares and five-year projections.



U.S. ALMOND, OAT & OTHER PLANT-MILKS TOPLINE

BEVERAGE MARKETING CORPORATION

U.S. Almond, Oat & Other Plant Milks Topline

October 2023



RESEARCH • DATA • CONSULTING

NOTE: The information contained in this report is confidential and solely intended for the benefit of the immediate recipient hereof.

Contents

Table of Contents

U.S. Almond, Oat & Other Plant Milks Topline

TABLE OF CONTENTS

TABLE OF CONTENTS -----

Summary

THE	U.S. ALMOND, OAT AND OTHER PLANT MILKS MARKET	
The	Dairy Alternative Beverage Market	1
	Overview & Issues	1
	Special Note on Coronavirus	2
	Volume Trends	3
	Per Capita Consumption Trends	3
	Wholesale Dollar Sales Trends	4
The	Projected Dairy Alternative Beverage Market	5
	Overview & Issues	5
	Volume Forecasts	7
	Per Capita Consumption Forecasts	8
	Wholesale Dollar Sales Forecasts	9
Exhi	ibits	
1	U.S. Plant Milk Market Volume and Change 1998 – 2022	12
2	U.S. Plant Milk Market Per Capita Consumption 1998 – 2022	13
3	U.S. Plant Milk Market Wholesale Dollar Sales and Change 1998 – 2022	14
4	The Projected U.S. Plant Milk Market Volume and Change 2017 – 2027	15
5	The Projected U.S. Plant Milk Market Per Capita Consumption 2017 – 2027	16
6	The Projected U.S. Plant Milk Market Wholesale Dollar Sales and Change	
	2017 - 2027	17
7	U.S. Plant Milk Market Volume by Segment 2017 – 2022	18
8	U.S. Plant Milk Market Wholesale Dollar Sales by Segment 2017 – 2022	19
9	The Projected U.S. Plant Milk Market Volume by Segment 2017 – 2027	20
10	The Projected U.S. Plant Milk Market Wholesale Dollar Sales by Segment	
	2017 - 2027	21
11	U.S. Plant Milk Market Volume by Single vs. Multi-Serve Split 2017 – 2027	22
12	U.S. Plant Milk Market Volume by Package Type 2017 – 2027	23
13	U.S. Plant Milk Market Volume by Flavor 2017 – 2027	24
14	U.S. Plant Milk Market Share of Wholesale Dollar Sales by Flavor	
	2017 - 2027	25
15	Leading Plant Milk Brands Share of Volume 2017 – 2022	26
16	U.S. Plant Milk Market Estimated Volume by Distribution Channel	
	2017 - 2027	27

U.S. PLANT MILK MARKET

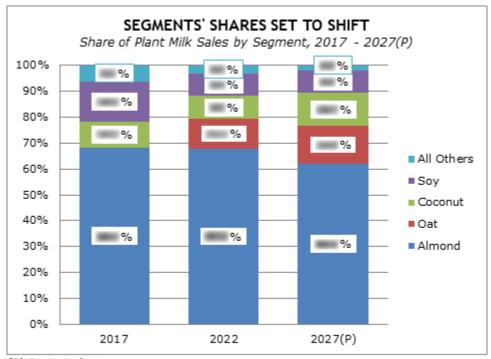
SHARE OF WHOLESALE DOLLAR SALES BY FLAVOR

2017 – 2027(P)

Flavor	2017	2018	2019	2020	2021	2022	2027(P)
Plain	%	%	%	%	%	%	%
Vanilla	%	%	%	%	%	%	%
Chocolate	%	%	%	%	%	%	%
Coffee	%	%	%	%	%	%	%
Other	%	%	%	%	%	%	%
TOTAL	%	%	%	%	%	%	%

(P) Projected

Source: Beverage Marketing Corporation



(P) Projected

Source: Beverage Marketing Corporation

A variety of factors should contribute to the performance of the U.S. dairy alternative beverage market.

- Beyond the simple growth of the overall U.S. population, the faster growth of certain segments — namely, Hispanic, African-American and Asian — associated with higher levels of lactose intolerance could affect demand for non-dairy alternatives to fluid milk.
- The expanding array of dairy alternative beverage types from those made with already familiar nuts like almonds and cashews to those derived from less familiar herbs and seeds like flax and hemp — provide more options for consumers who may have an aversion to one plant or another as well as to milk itself. The quick movement of oat-based beverages could shake up the category if they continue to connect with growing numbers of consumers.
- In addition to new types, there's the ongoing influx of new flavors and formulations, which could appeal to growing numbers of consumers, regardless of whether or not they dislike or cannot stomach actual milk. While soy milk may have initially resonated with consumers for whom taste was not the primary concern, beverages that actually do taste good, while also checking off other boxes on the list of requirements (dairy-free, gluten-free, genetically modified organism-free, etc.), inherently have the chance to grow more popular.
- The leading dairy alternative beverage companies Danone North America and Blue Diamond have long track records as enterprises with resources to promote their wares (which include products besides beverages). Nonetheless, room remains for bigger food and beverage companies to enter the game should they so choose. While companies like Coca-Cola and PepsiCo have dabbled in dairy alternatives such as soy milk or soy/fruit blends, a fuller commitment by such industry powerhouses could make a huge difference in the category's future.
- Indeed, another food and beverage industry giant became deeply involved in the dairy alternative beverage market when Danone purchased WhiteWave in mid-2016. And Campbell Soup Company bought Pacific Foods in 2017.
- Dairy giant H.P. Hood became a major force in oat milk with its Planet Oat brand.
- Besides coffee shops, where certain people have long preferred non-dairy options
 to milk, dairy alternatives have yet to penetrate on-premise channels to any
 significant extent. If they were able to become staples in venues beyond Dunkin'
 Donuts and Starbucks, then they would move along new avenues of growth.
 While the opportunities in restaurants and aboard airplanes may not be
 enormous, they are big enough to be significant for a relatively small category like
 dairy alternatives. (Simultaneously, since dairy alternatives are primarily athome propositions, they were less affected by the wave of restaurant closures
 caused by the coronavirus pandemic than were beverages with a more substantial
 presence in on-premise channels.)