
U.S. SPORTS DRINK MARKET TOPLINE

2024 EDITION (Published November 2024. Data through 2023, preliminary 2024 figures and forecasts through 2028.) More than 20 pages, with text analysis, graphs and charts.

The *U.S. Sports Drink Market Topline* report provides an overview of the sports drink category with key data and five-year forecasts. Perfect for investors, entrepreneurs requiring statistics for their business plan, ad agencies preparing an account pitch or anyone who needs a quick view of the sports drink sector. Includes an executive summary of key trends.



FOR A FULL
CATALOG OF
REPORTS AND
DATABASES,
GO TO
bmcreports.com

AVAILABLE FORMAT & PRICING



Direct Download Word & PDF

\$1,295

To learn more, to place an advance order or to inquire about additional user licenses **call**: Charlene Harvey +1 212.688.7640 ext. 250 charvey@beveragemarketing.com

INSIDE:

REPORT OVERVIEW

A brief discussion of key features of this report. 2

TABLE OF CONTENTS

A detailed outline of this report's contents and data tables. 6

SAMPLE TEXT AND INFOGRAPHICS

A few examples of this report's text, data content layout and style. 7



Contact Charlene Harvey: 212-688-7640 x 250 charvey@beveragemarketing.com



BEVERAGE MARKETING CORPORATION P.O. Box 2399 | 143 Canton Road, 2nd Floor Wintersville, OH 43953 Tel: 212-688-7640 Fax: 740-314-8639

THE ANSWERS YOU NEED

This topline report offers a concise summary of the overall market. Questions answered include:

- What has been the long-term trend in volume and wholesale dollar sales?
- How have sports beverages performed in the nine months of 2024?
- What is the share breakdown of the market by region? How has this changed in the last 35+ years?
- What are the leading sports drink brands by share?
- What are the leading media for advertising expenditures?

THIS REPORT FEATURES

The U.S. Sports Drink Market Topline report contains key information and identifies important trends concerning the U.S. market. It features category volume, wholesale dollar sales and per capita consumption data, regional sales volume, leading brand market shares, and five-year projections.




U.S. SPORTS DRINK MARKET TOPLINE



U.S. Sports Drink Market Topline

November 2024



RESEARCH • DATA • CONSULTING

NOTE: The information contained in this report is confidential and solely intended for the benefit of the immediate recipient hereof.

Contents

Table of Contents

U.S. Sports Drink Market Topline

TABLE OF CONTENTS

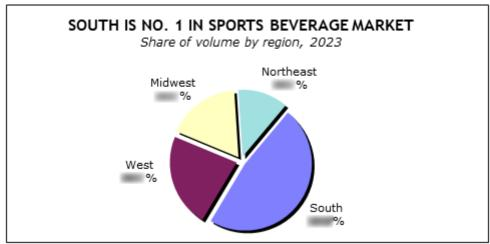
TABLE OF CONTENTS ------

Summary

U.S. SPORTS DRINK MARKET TOPLINE The Current Sports Beverage Market ------1 Overview ------1 Per Capita Consumption-----Growth -----4 Quarterly Growth Trends------Regional Trends------5 Leading Brands ------6 Advertising Expenditures by Media -----7 **Exhibits** Sports Beverage Market Wholesale Dollar Sales and Volume 1985 - 2028-----1 2 Sports Beverage Market Dollar Sales and Volume Growth 1986 - 2028 ------10 3 Sports Beverage Market Per Capita Consumption 1985 - 2028 -----11 4 Sports Beverage Market Compound Annual Growth 1990 - 2028-----Sports Beverage Market Volume and Growth by Quarter 2023 - 2024 ------5 13 6 Regional Sports Beverage Markets Wholesale Dollar Sales 1986 - 2028 ------7 Regional Sports Beverage Markets Share of Wholesale Dollar Sales 1986 - 2028 ----15 8 Regional Sports Beverage Markets Change in Wholesale Dollar Sales 1987 - 2028 --Leading Sports Beverage Brands Share of Wholesale Dollar Sales 2018 - 2023 -----9 17 10 Sports Beverage Advertising Expenditures by Media 2018 – 2023 -----Sports Beverage Share of Advertising Expenditures by Media 2018 - 2023-----19 11 12 Sports Beverage Change in Advertising Expenditures by Media 2019 - 2023 ------

Traditionally, marketers of the major sports beverages rarely resorted to price promotions in their endless quests to gain, or maintain, market share.

- Marketers instead focused on new products and advertising to spur sales. Thanks to Gatorade, sports beverages have traditionally been the most advertised New Age beverages.
- Further, as sports beverages were made available in outlets such as convenience stores and delis, companies were able to maintain premium pricing for their products.
- With the increased influence of mass merchandisers and club stores, sports drink pricing began to decline in the mid-2000s. Powerade performed strongly enough to stem significant price inflation in the overall market.
- In 2009, although Gatorade struggled, PepsiCo refused to cut its price, stating that such a move would cause consumers to doubt its functionality. However, price promotions continued to occur in the new decade, although not so much in the most recent years.
- Then, between 2020 and 2023, the U.S. economy experienced unusual inflation, which enabled marketers to increase prices rapidly, at the expense of volume.
 Inflation has slowed in 2024, but volume continues to be weak.
- In the years to 2028, sports drinks are expected to continue escaping the price prison, although not to the extent of 2021, 2022 and 2023. The emergence of premium sports drinks like BodyArmor has also conditioned the consumer mind to accept higher prices overall.



Source: Beverage Marketing Corporation

Exhibit 4

SPORTS BEVERAGE MARKET COMPOUND ANNUAL GROWTH 1990 – 2028(P)

Compound Annual Growth

	Wholesale	
Years	Dollars	Cases
1985-1990	%	%
1990-1995	%	%
1995-2000	%	%
2000-2005	%	%
2001-2006	%	%
2002-2007	%	%
2003-2008	%	%
2004-2009	%	%
2005-2010	%	%
2006-2011	%	%
2007-2012	%	%
2008-2013	%	%
2009-2014	%	%
2010-2015	%	%
2011-2016	%	%
2012-2017	%	%
2013-2018	%	%
2014-2019	%	%
2015-2020	%	%
2016-2021	%	%
2017-2022	%	%
2018-2023	%	%
2019-2024(p)	%	%
2020-2025(P)	%	%
2021-2026(P)	%	%
2022-2027(P)	%	%
2023-2028(P)	%	%

(p) Preliminary; (P) Projected

Source: Beverage Marketing Corporation