WELLNESS AND FUNCTIONAL BEVERAGES IN THE U.S.: MARKET ESSENTIALS


2020 EDITION (Published December 2020. Data through 2019. Market projections through 2024.) More than 40 PowerPoint slides, with analysis and charts, as well as more than 40 exhibits in Excel format.

his market report presents BMC's research on wellness beverages and functional beverages industries to provide insights into the increasingly intertwined world of healthful beverages that offer a specific functional benefit to consumers. In this study, we examine trends and issues in this multi-faceted market, covering beverages aiming to aid health, quench thirst and provide specific benefits. The report also distinguishes between the traditional and new-era wellness beverages industry, looking at the various segments and types. Market drivers and need states are discussed and data and forecasts are provided. The impact of the coronavirus pandemic on the industry are also discussed.

This market research report looks at protein drinks, probiotics, antioxidant beverages, hydration beverages, dietary supplements, the functional beverages market, nutrient provision/meal replacement products and beverages and supplements targeted to senior citizens.



Contact Charlene Harvey: 212-688-7640 x 1962



FOR A FULL
CATALOG OF
REPORTS AND
DATABASES,
GO TO
bmcreports.com

INSIDE:

REPORT OVERVIEW

A brief discussion of key features of this report. 2

TABLE OF CONTENTS

A detailed outline of this report's contents and data tables. 7

SAMPLE TEXT AND INFOGRAPHICS

A few examples of this report's text, data content layout and style. 11



BEVERAGE MARKETING CORPORATION

ext. 1962 charvey@beveragemarketing.com

charvey@beveragemarketing.com

THE ANSWERS YOU NEED

Wellness and Functional Beverages in the U.S. provides in-depth market analysis, shedding light on various aspects of the segments through reliable data and discussions of what the numbers really mean. Questions answered include:

- Which segments in the United States have been growing, and which have not?
- What percentage of the U.S. beverage market can be classified as belonging to the wellness and functional category, and how has this changed in recent years?
- What are the leading companies, and how have they been performing?
- Which segment has the highest growth? Which company has leading market share?
- What are the leading consumer benefit segments of the industry?
- How has the new wave of wellness and functional beverages evolved from legacy categories?
- What are the prospects of the wellness and functional category by beverage segment through 2024?

THIS REPORT FEATURES

The Wellness and Functional Beverages report provides an overview of 16 beverage segments before giving more attention to the 11 categories deemed the "new" wellness and functional beverage category. Much more than a functional beverages market report and wellness beverages market report rolled into one, this study provides data and analysis of multiple facets of both segments and insight on the trends and consumer need states driving these increasingly intertwined industries. As expected, volume, retail dollars, wholesale dollars and per capita consumption are included.

The companies and brands that comprise the burgeoning super-category are vetted, anchoring them in the context of recent changes that have spurred growth. Advertising and demographic data of the subsegments are documented.

Backed by Beverage Marketing's reliable, all-sales-channel-inclusive data, readers get a thorough understanding of the combined super-category as well as multiple facets of the wellness beverages industry and functional beverages market including:

- Discussion of the need states underpinning demand for such healthy products, as well as examination of target markets and consumer benefit segments round out the research. The report gives greater perspective to its research by illustrating the increasingly strong relationship between wellness and functionality in the mainstream beverage marketplace and the consumer drivers that are fueling innovation in the segment. The report also sizes the wellness and functional market by consumer benefit segment and tracks growth and share by benefit such as hydration, weight management, etc.
- A demarcation between traditional wellness categories versus newer evolving wellness segments is provided in BMC's in-depth industry research. Focus is then placed on newer beverage types such as coconut water, energy drinks, kombucha, nutrient-enhanced drinks, meal replacement and protein drinks. In addition, key results from BMC's market research is also provided, with expanded analysis of various sub-categories provided to ensure a fuller understanding of this rapidly changing arena.

- Advertising expenditures by segment as well as wellness and functional expenditures by media outlet (including internet advertising).
- The Excel presentation shows consumer demographic profiles comparing consumers of key beverage segments.
- Five-year wholesale dollar projections for the market and its sub-segments through 2024.



WELLNESS AND FUNCTIONAL BEVERAGES IN THE U.S.: MARKET ESSENTIALS

BEVERAGE MARKETING CORPORATION

Wellness & Functional Beverages in the U.S.: Market Essentials

December 2020



RESEARCH • DATA • CONSULTING

NOTE: The information contained in this report is confidential and solely intended for the benefit of the immediate recipient hereof.

Contents

Table of Contents

Wellness & Functional Beverages in the U.S.: Market Essentials

TABLE OF CONTENTS

TABLE OF CONTENTS -----

Summary

Introduction, Objective & Methodology	3
Introduction	4
Objective and Scope	5
Methodology	5
Wellness and Functional Beverage Category Definitions	6
Wellness and Functional Beverage Market	8
Wellness and Functional Beverage Wholesale Dollar and Volume Growth 2015 – 2020	9
Wellness and Functional Beverage Market Per Capita Consumption Trends	10
Wellness and Functional Beverages Share of Multiple Beverage Market Wholesale Dollar Sale 2015 and 2020	s 11
Wellness and Functional Beverages Share of No-Alcohol Multiple Beverage Market Wholesale Dollar Sales 2015 and 2020	12
Recent Performance in the Wellness and Functional RTD Beverage Market	13
Wellness and Functional Beverage Categories by Volume Share	14
9 9	15
The New Wellness and Functional Segments	16
9	17
The New Wellness and Functional Beverages — RTD Tea	19
The New Wellness and Functional Beverages — RTD Meal Replacement	21
The New Wellness and Functional Beverages — Superpremium Juice	23
The New Wellness and Functional Beverages — Kombucha	25
The New Wellness and Functional Beverages — Coconut Water	27
The New Wellness and Functional Beverages — Sports Beverages	29
The New Wellness and Functional Beverages — Energy Drinks	31
The New Wellness and Functional Beverages — Nutrient-Enhanced Drinks	33
The New Wellness and Functional Beverages — Protein Drinks	35
Leading Wellness and Functional Beverage Companies	37
Leading Wellness and Functional Companies' Wholesale Dollar Share 2014 and 2019	39
9 9 9 1	40
Outlook and Future	41
Projected New Wellness and Functional Wholesale Dollars Compound Annual Growth	
2019 – 2024	42
The Projected Wellness and Functional Beverage Market by Segment	43
Projected Wellness and Functional Beverage Market Wholesale Dollars and Share by Segment 2019 – 2024	44
Projected Wellness and Functional Dollar Share by Segment 2019 and 2024	45

TABLE OF CONTENTS

Exhibit

1. THE WELLNESS AND FUNCTIONAL BEVERAGE MARKET IN THE U.S.

- 1.1 Wellness and Functional RTD Beverage Market Estimated Wholesale Dollar Sales and Volume 1999 – 2020
- 1.2 Wellness and Functional RTD Beverage Market Change in Estimated Wholesale Dollar Sales and Volume 2000 – 2020
- 1.3 Wellness and Functional RTD Beverage Market Per Capita Consumption 1999 2020
- 1.4 U.S. Multiple Beverage Market Wellness and Functional RTD Beverages vs. All Others Estimated Wholesale Dollar Sales 2014 2020
- 1.5 U.S. Multiple Beverage Market Wellness and Functional RTD Beverages vs. All Others Share of Wholesale Dollar Sales 2014 2020
- 1.6 U.S. Multiple Beverage Market Wellness and Functional RTD Beverages vs. All Others Change in Wholesale Dollar Sales 2015 2020
- 1.7 U.S. Multiple Non-Alcoholic Beverage Market Wellness and Functional RTD Beverages vs. All Others Estimated Wholesale Dollar Sales 2014 2020
- 1.8 U.S. Multiple Non-Alcoholic Beverage Market Wellness and Functional RTD Beverages vs. All Others Share of Wholesale Dollar Sales 2014 2020
- 1.9 U.S. Multiple Non-Alcoholic Beverage Market Wellness and Functional RTD Beverages vs. All Others Change in Wholesale Dollar Sales 2015 – 2020
- 1.10 Wellness and Functional RTD Beverage Market Estimated Wholesale Dollar Sales 2014 – 2020
- 1.11 Wellness and Functional RTD Beverage Market Share of Wholesale Dollar Sales2014 2020
- 1.12 Wellness and Functional RTD Beverage Market Change in Wholesale Dollar Sales 2015 2020
- 1.13 Wellness and Functional RTD Beverage Market Estimated Volume 2014 2020
- 1.14 Wellness and Functional RTD Beverage Market Share of Volume 2014 2020
- 1.15 Wellness and Functional RTD Beverage Market Change in Volume 2015 2020
- 1.16 Wellness and Functional RTD Beverage Market by Consumer Benefit Segment Estimated Wholesale Dollar Sales 2014 2020
- 1.17 Wellness and Functional RTD Beverage Market by Consumer Benefit Segment Share of Wholesale Dollar Sales 2014 2020
- 1.18 Wellness and Functional RTD Beverage Market by Consumer Benefit Segment Change in Wholesale Dollar Sales 2015 2020

2. THE NEW WELLNESS AND FUNCTIONAL BEVERAGE MARKET IN THE U.S.

- 2.19 The New Wellness and Functional RTD Beverage Market Estimated Wholesale Dollar Sales 2014 – 2020
- 2.20 The New Wellness and Functional RTD Beverage Market Share of Wholesale Dollar Sales 2014 – 2020
- 2.21 The New Wellness and Functional RTD Beverage Market Change in Wholesale Dollar Sales 2015 2020

TABLE OF CONTENTS

Exhibit

2. THE NEW WELLNESS AND FUNCTIONAL BEVERAGE MARKET IN THE U.S. (cont'd)

- 2.22 The New Wellness and Functional RTD Beverage Market Estimated Volume 2014 – 2020
- 2.23 The New Wellness and Functional RTD Beverage Market Share of Volume 2014 2020
- 2.24 The New Wellness and Functional RTD Beverage Market Change in Volume 2015 2020
- 2.25 U.S. Nutrient-Enhanced Beverage Market Estimated Wholesale Dollar Sales2014 2020
- 2.26 U.S. Nutrient-Enhanced Beverage Market Share of Wholesale Dollar Sales 2014 – 2020
- 2.27 U.S. Nutrient-Enhanced Beverage Market Change in Wholesale Dollar Sales 2015 – 2020

3. THE LEADING NEW WELLNESS AND FUNCTIONAL BEVERAGE COMPANIES

- 3.28 Leading New Wellness and Functional Beverage Companies Estimated Wholesale Dollar Sales 2014 2019
- 3.29 Leading New Wellness and Functional Beverage Companies Share of Wholesale Dollar Sales 2014 2019
- 3.30 Leading New Wellness and Functional Beverage Companies Change in Wholesale Dollar Sales 2015 2019

4. THE NEW WELLNESS AND FUNCTIONAL BEVERAGE ADVERTISING EXPENDITURES

- 4.31 Leading New Wellness and Functional Beverage Segments Advertising Expenditures 2014 2019
- 4.32 Leading New Wellness and Functional Beverage Segments Share of Advertising Expenditures 2014 2019
- 4.33 Leading New Wellness and Functional Beverage Segments Change in Advertising Expenditures 2015 2019
- 4.34 New Wellness and Functional Beverage Market Expenditures by Leading Advertisers 2014 2019
- 4.35 New Wellness and Functional Beverage Market Share of Expenditures by Leading Advertisers 2014 2019
- 4.36 New Wellness and Functional Beverage Market Change in Expenditures by Leading Advertisers 2015 2019
- 4.37 U.S. Wellness and Functional Beverage Market Expenditures by Media 2014 2019
- 4.38 U.S. Wellness and Functional Beverage Market Share of Expenditures by Media 2014 2019
- 4.39 U.S. Wellness and Functional Beverage Market Change in Expenditures by Media 2015 – 2019

5. DEMOGRAPHICS OF THE WELLNESS AND FUNCTIONAL BEVERAGE CONSUMER

- 5.40 Demographics of the RTD Tea Consumer 2019
- 5.41 Demographics of the Sports Beverage Consumer 2019
- 5.42 Demographics of the Energy Drink Consumer 2019

Wellness & Functional Beverages in the U.S.: Market Essentials

TABLE OF CONTENTS

Exhibit

6. THE PROJECTED NEW WELLNESS AND FUNCTIONAL BEVERAGE MARKET

- 6.43 Projected New Wellness and Functional RTD Beverage Market Estimated Wholesale Dollar Sales 2019 2024
- 6.44 Projected New Wellness and Functional RTD Beverage Market Share of Wholesale Dollar Sales 2019 2024
- 6.45 Projected New Wellness and Functional RTD Beverage Market Compound Annual Growth Rate 2019 2024

The New Wellness and Functional Beverages — RTD Tea

- After the great recession of the late 2000s, ready-to-drink (RTD) tea rebounded fairly strongly. However, in 2019 and 2020, volume has declined. Some of the weakness has to do with a seemingly unrelated sparkling water segment that has cannibalized an important usage occasion for RTD tea: namely, an accompaniment to meals.
- Specialty teas such as green tea, herbal tea and chai that have provided verve to the hot tea market, have also found their way into the RTD tea segment. These so-called superpremium teas emerged in part to fill a vacuum in the existing marketplace. Foremost among these has been Honest Tea, which along the way sold out to Coca-Cola Company. Japanese company Ito En has also targeted consumers looking for "better" products with its core line of unsweetened green teas as well as matchas.
- Yet much of the activity has been in the premium tier, where PepsiCo/Unilever's Pure Leaf and Coke's Gold Peak have become among the RTD tea leaders. However, even superpremium and premium RTD teas have slowed significantly as consumers have grown fatigued. A new innovation wave, analogous to cold brew in RTD coffee or performance energy in energy drinks, is needed in a category that has seemingly become too "corporate." (Cold brew has not taken off in RTD tea as it has in RTD coffee.)
- Although most of the backlash against plastic is confined to bottled water, RTD tea
 marketers haven't stood still: Snapple introduced a 16-ounce plastic bottle to replace its
 iconic glass bottle. Similarly, even though AriZona had a healthy business in glass, a
 majority of its volume has migrated to plastic and other materials. The coincident decline
 in RTD tea demonstrates the changes haven't moved the market.

WELLNESS AND FUNCTIONAL RTD BEVERAGE MARKET SHARE OF WHOLESALE DOLLAR SALES (r) 2014 - 2020(p)

Segments	2014	2015	2016	2017	2018	2019	2020(p)
Wellness Beverages							
Milk	%	%	%	%	%	%	%
Bottled Water	%	%	%	%	%	%	%
Fruit Juice	%	%	%	%	%	%	%
RTD Tea	%	%	%	%	%	%	%
Dairy Alternatives	%	%	%	%	%	%	%
Kombucha	%	%	%	%	%	%	%
Alkaline Water	%	%	%	%	%	%	%
Meal Replacement Drinks	%	%	%	%	%	%	%
Coconut Water	%	%	%	%	%	%	%
Flavored Water	%	%	%	%	%	%	%
Probiotics	%	%	%	%	%	%	%
Essence Water	%	%	%	%	%	%	%
Plant Water	%	%	%	%	%	%	%
Subtotal	%	%	%	%	%	%	%
Functional Beverages							
Energy Drinks	%	%	%	%	%	%	%
Sports Beverages	%	%	%	%	%	%	%
Nutrient Enhanced Drinks*	%	%	%	%	%	%	%
Protein Drinks	%	%	%	%	%	%	%
Other Functional Beverages	%	%	%	%	%	%	%
Subtotal	%	%	%	%	%	%	%
TOTAL	%	%	%	%	%	%	%

⁽r) Revised

⁽p) Preliminary

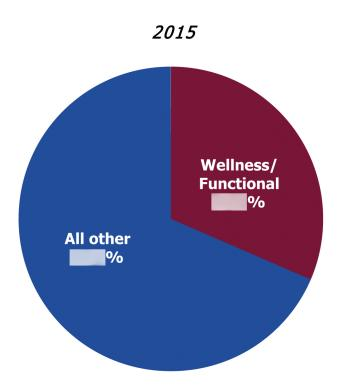
* Includes nutrient-enhanced teas, dairy drinks, fruit beverages and waters.

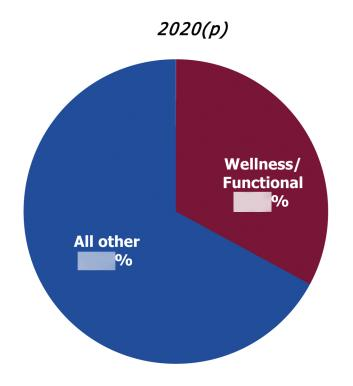
Source: Beverage Marketing Corporation

Wellness and Functional Wholesale Dollar Share of Multiple Beverage Market Has Risen in Recent Years

Since 2015, wellness/functional beverages' share of the multiple beverage market wholesale dollar sales has grown by percentage points, from to will be in 2020. (The multiple beverage market includes alcohol.)

Wellness and Functional Beverages Share of Multiple Beverage Market Wholesale Dollar Sales 2015 and 2020(p)





(p) Preliminary

Source: Beverage Marketing Corporation

